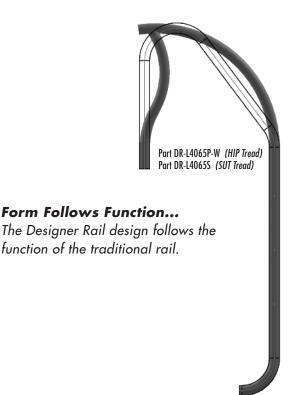
DESIGNER SERIES RAILS

PDF SPEC SHEET

4 TREAD LADDER

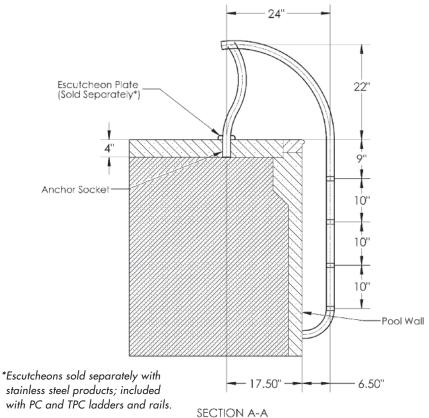


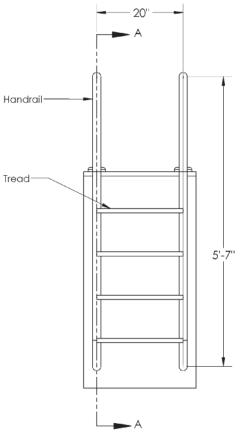
FEATURES:

- Attractive and Modern Alternative to Traditional Rail Styles
- Fits Existing Anchor Spacing for Easy Retrofitting
- Available with High Impact Treads or Sure Step Treads
- 1.90" x .065" Wall Thickness
- 304 or 316L Stainless Steel
- Powder Coat or Thermo Plastic Coat Options (Includes Escutcheons)
- Anchors NOT included
- Patent Pending



PLEASE CALL CUSTOMER SERVICE FOR SPECIFIC RAIL COATING AVAILABILITY.







3050 S ALVERNON WAY • TUCSON, AZ 85713 520.790.7040 • 800.737.5386 • inter-fab.com