
### **TECHNI-SPRING - FIBERGLASS BASE:**

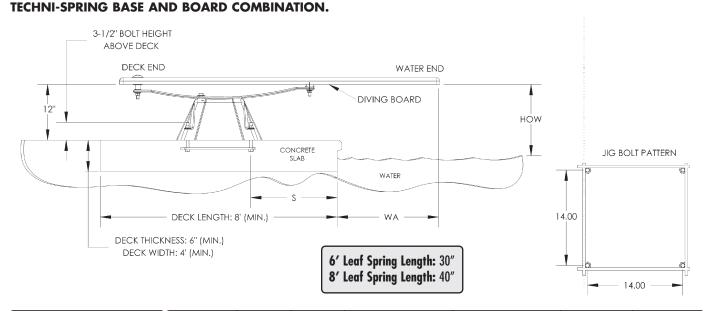


Part # TSBF (Techni-Spring Fiberglass Base)
Part # TSS6 (6' Spring Assembly) **OR** Part # TSS8 (8' Spring Assembly)
See page 117 for paver jig info. EPOXY KIT NOT AVAILABLE.

# NOTE: MUST ORDER 3 PARTS FOR A COMPLETE

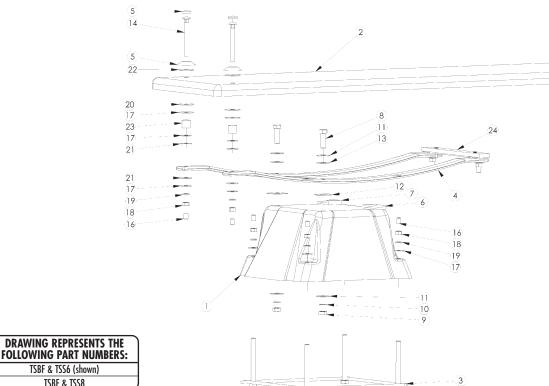
### **FEATURES:**

- Active Base Spring Feature is Derived from Both Base & Board
- Durable & Long Lasting Acrylic & Fiberglass Construction with Powder-Coated Leaf Spring
- Weight Limit = 250 lbs.
- Available in 6' or 8' Set-Ups NOTE: MUST BE USED WITH SOLID CORE BOARDS ONLY.
- 2 Hole Drill Pattern 12" on center
- Refer to Board Chart on Pg. 7
- Refer to Available Base Colors on Pg. 7



### MIN. MAX HEIGHT TECHNI-**DISTANCE FROM IMPORTANT:** NOMINAL ANSI/ DISTANCE FROM **OVERHANG** OF BOARD **SPRING** WATER'S EDGE TO **BOARD POOL END OF BOARD TO PLUS OR ABOVE FORWARD JIG BOLT** PART # **LENGTH TYPE FORWARD JIG BOLT** MINUS 3" WATER (FIBERGLASS) THESE DIMENSIONS ARE (WA) (HOW) ACCURATE ONLY FOR VERTICAL POOL WALLS, TSBF/TSS6 6' 28.25" 46.25" 18" 20" **TYPICALLY GUNITE** TSBF/TSS6 6' Ш 28.25" 46.25" 18" 20" CONSTRUCTION, WITH LESS THAN A 3' TSBF/TSS6 6' Ш 22.25" 46.25" 24" 26" RADIUS TO THE POOL FLOOR. TSBF/TSS6 61 IV 16.25" 46.25" 30" 30" DUE TO THE VARYING TSBF/TSS6 6' V 10.25" 46.25" 36" 40" SIZES OF OTHER POOLS, **NOT ALLOWED** TSBF/TSS8 8' **TYPICALLY VINYL** LINER CONSTRUCTION, **NOT ALLOWED** 8' Ш TSBF/TSS8 PLEASE CONTACT CUSTOMER SERVICE FOR TSBF/TSS8 8' Ш 41" 65" 24" 26" PROPER JIG PLACEMENT. TSBF/TSS8 8' IV 35" 65" 30" 30" 1-800-737-5386 81 29" TSBF/TSS8 V 65" 36" 40"

## TECHNI-SPRING - FIBERGLASS BASE (TSBF & TSS6):



ITEM #	COMPONENT	DESCRIPTION	KITS – QTY. COUNTS				
			TECHNI- SPRING FIBERGLASS	DB-TB-M	TSF-M	TS-M	1556
1	TSBF	Techni-Spring Fiberglass Base	1				
2	TB6WW	6' Techni-Beam White w/White Top Tread & Hdw Kit	1				
3	TSF-J	Techni-Spring Fiberglass Base Mounting Jig	1				
4	TSS6	Techni-Spring Leaf Spring & Mounting Hardware					1
5	H-WHT WAS/CAP	I.F. White Washer Cap		2			
6	H-RIGHT PLUG	Right Base Nylon Plug	1				
7	H-LEFT PLUG	Left Base Nylon Plug	1				
8	H-SS 5/8-11x3	5/8-11x3" Hex Head Bolt S.S.			2		
9	H-SS 5/8 H NUT	5/8-11 Hex Finish Nut S.S.			2	2	
10	H-SS 5/8 LOC WA	5/8 Split Lock Washer S.S.			2	2	
11	H-SS 5/8 F WASH	5/8" USS Flat Washer S.S. (cut)			2	4	
12	H-5/8 SQ WASH	5/8 x 2" Square Nylon Washer				2	
13	H-5/8 RD WASH	5/8 x 1-3/4" Round Nylon Washer				4	
14	H-SS 5 C BOLT	1/2-13 x5 Carriage Bolt S.S.		2			
15	H-SS 5/8 HEX HD	5/8-11 x 2 Hex C/S S.S.				2*	
16	H-1-1/2 WHT CAP	.750 x 1-1/2 White UV Nut Cap		2	4		
17	H-SS 1/2 F WAS	1/2 USS Flat Washer S.S.		2	4	4	
18	H-SS 1/2 H NUT	1/2"- 13 Hex Finish Nut S.S.		2	4		
19	H-SS 1/2 LOC WA	1/2 Lock Washer S.S.		2	4		
20	H-1/2 RED WASH	1/2 x 2" Red Rubber Washer		2			
21	H-1/2 NYLON WAS	1/2" Flat Washer Nylon			4	4	
22	H-1/2 BLK WASH	1/2 x 2" Black Rubber Washer		2			
23	H-SS 1 SPACER	1" Spacer S.S.				2	
24	TS-FC	Techni-Spring Rubber Fulcrum Pad	1				
25**	H-1x1-1/2 W CAP	White UV Nut Cap				2*	
26**	H-ANTI-SEIZE	Packet of Anti Seize Lubricant (not shown)		1			

DB-TB-M: **Board to Base Mounting** Hardware

TSF-M: **Base to Jig Mounting** 

Hardware

TS-M: **Spring to Base Mounting** Hardware

TSBF & TSS6 (shown)

Check your local electrical code requirements for bonding requirements.

TB6WW diving board shown in exploded view for illustration purposes. Must be purchased separately. Other diving board options available.

<sup>\*</sup>not required for fiberglass base installation

<sup>\*\*</sup>not pictured