
SECTIONAL SPECIFICATIONS - 5 PIECE SOFA & CHAIRS

Designed for up to 10" of water or on deck



FEATURES

The 5 Piece Sofa & Chairs arrangement consists of the following:

- 2 Corners
- 3 Middles

See individual specifications by piece for further details.

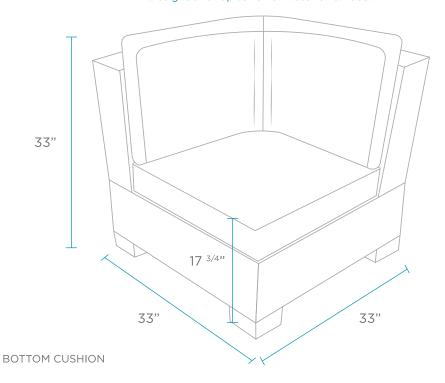
AVAILABLE RESIN COLORS



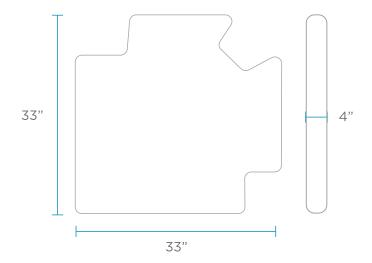
Over 400 fabric options available. See website for details.

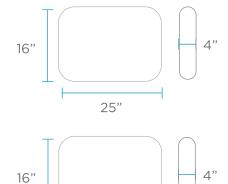
SECTIONAL SPECIFICATIONS - CORNER

WEIGHT EMPTY: 95 LBS | WEIGHT FULL: 395 LBS Designed for up to 10" of water or on deck



TOP CUSHIONS





25"

FEATURES

- Perfect for residential or commercial use
- Built to withstand sun, weather, and chemicals of any aquatic environment
- Three-piece base crafted of an ultra-strong, UV8 rated resin
- Cushions made of high quality, outdoor Sunbrella fabrics and EZ Dri foam core
- Optional threaded plug system for in water or anchored applications
- Connect additional Sectional pieces to the left or right of the Corner
- Endless reconfiguration possibilities using snap in place interlocking system

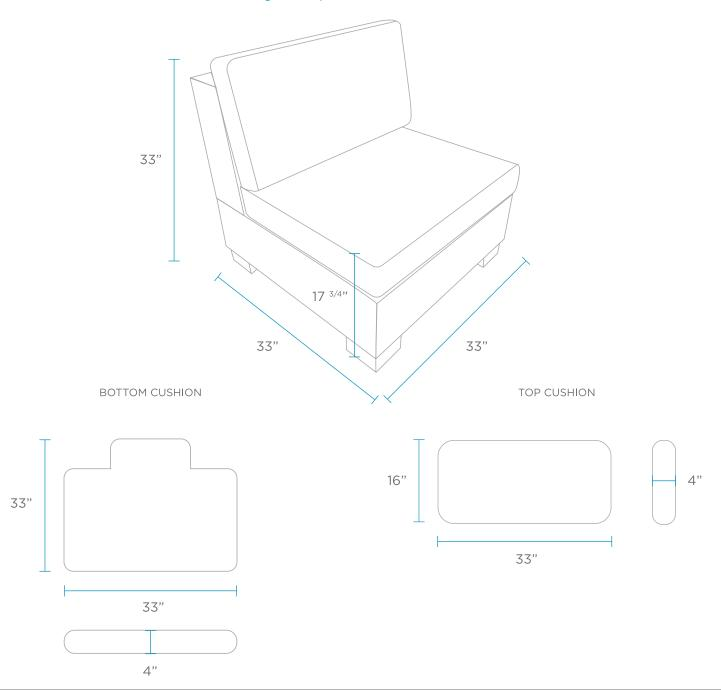
AVAILABLE RESIN COLORS



Over 400 fabric options available. See website for details.

SECTIONAL SPECIFICATIONS - MIDDLE

WEIGHT EMPTY: 57 LBS | WEIGHT FULL: 352 LBS Designed for up to 10" of water or on deck



FEATURES

- Perfect for residential or commercial use
- Built to withstand sun, weather, and chemicals of any aquatic environment
- Two-piece base crafted of an ultra-strong, UV8 rated resin
- Cushions made of high quality, outdoor Sunbrella fabrics and EZ Dri foam core
- Optional threaded plug system for in water or anchored applications
- Connect additional Sectional pieces to the left, right, or front side of the Middle
- Endless reconfiguration possibilities using snap-in-place interlocking system

AVAILABLE RESIN COLORS



Over 400 fabric options available. See website for details.