# **SAVE THESE INSTRUCTIONS**

DEALER/INSTALLER: GIVE TO HOMEOWNER

# MODEL 6000X ADJUSTABLE HEAVY DUTY INPOOL LADDER 42" TO 56"

ASSEMBLY AND INSTALLATION MANUAL Assembly video available online: www.conferplastics.com
WEIGHT LIMIT 300 LBS.



The Anti-Entrapment Barrier is included in this ladder for the U.S. and Canada only, as required by ANSI/APSP requirements.

The Anti-Entrapment Barrier is NOT intended as a substitute for competent adult supervision.

If you would like to purchase the barrier, please visit our website at: www.conferladders.com



# Model #6000X Adjustable Heavy-Duty Inpool Ladder

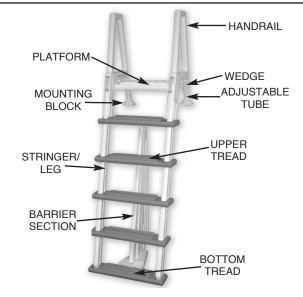
## ASSEMBLY INSTRUCTIONS - PLEASE READ BEFORE ATTEMPTING ASSEMBLY

#### Parts List

- 2 Handrails
- 2 Stringers (Legs)
- 4 Upper treads
- 1 Bottom tread
- 1 Platform with Wedges (See Step 4)

#### **Hardware Pack**

- 26- #10 x 1-1/4" screws
- 2 Mounting Blocks
- 2 Adjustable Tubes



#### **Tools Needed for Assembly**

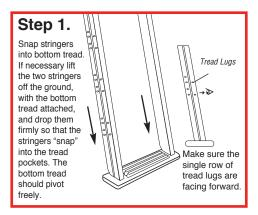
- \* Cordless Drill Motor
- \* 1/8" Drill Bit
- \* Phillips Screwdriver or screwdriver bits
- \* Pliers
- \* Garden Hose
- \* Liquid soap or lubricant

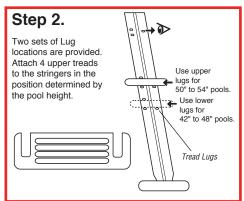
#### **Barrier Parts List**

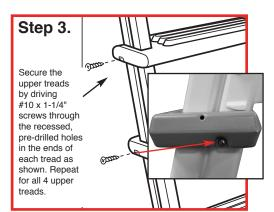
(Included in Hardware Pack)

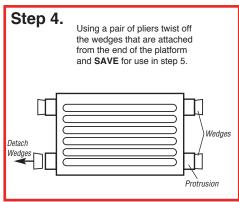
- 4 #10 x 1-1/4" screws
- 1 Strip of 4 Foam Pads
- 1 Large Barrier Section
- 1 Small Barrier Section
- Upper Brace
- Lower Base

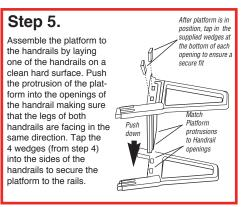
If missing parts call - Toll free U.S. - 866-396-2968 or www.conferladders.com

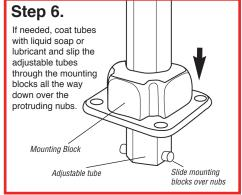


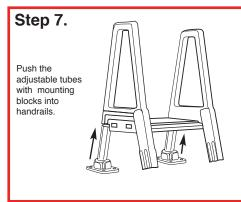


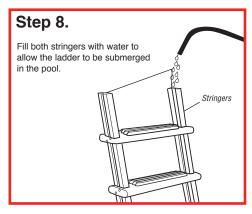


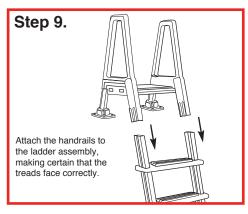


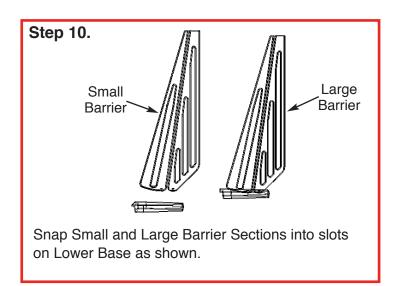


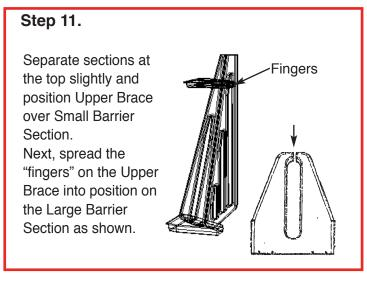


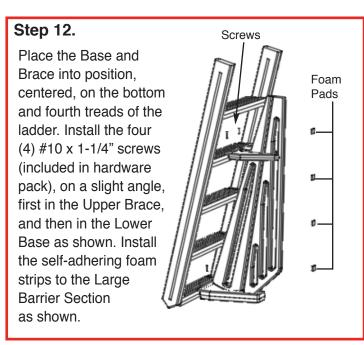


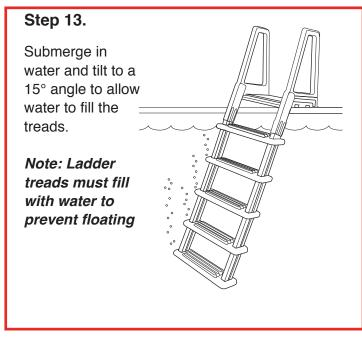


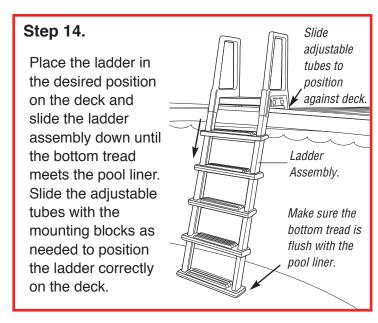


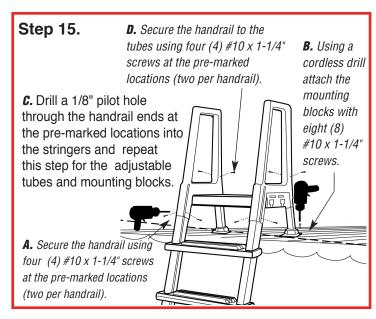












NOTE: To winterize your ladder, remove it from the pool and drain water from stringers and treads.

# IMPORTANT FOR YOUR SAFETY

- \* Check the contents of the carton with the Parts list for this ladder.
- \* If any parts are missing call Toll Free U.S. 866-396-2968 or visit our web site at www.conferladders.com
- \* **DO NOT** attempt to assemble or install the ladder if there are **ANY** shortages of parts or hardware.
- \* For proper assembly and installation follow all instructions in the sequence shown.
- \* Before using the product, after assembly and installation, go over the instructions and procedures again to make sure nothing has been overlooked.
- \* Be sure and safe. The manufacturer **IS NOT** responsible for improper assembly, installation and use.

## **SAFETY RULES**

- \* One person on the ladder at a time
- Ladder MUST be installed per manufacturer's instructions
- \* **DANGER:** No Jumping or Diving from ladder
- \* Face ladder when entering and leaving pool
- To prevent entrapment or drowning DO NOT swim through, behind or around ladder
- \* Ladder to be used as a swimming pool ladder only.
- Weight limit 300 lbs maximum
- \* **Warning:** Exceeding the maximum weight restriction may cause the ladder to fail.
- \* Consult your local Building Department before installation of your pool and equipment.
- \* **DANGER:** Use a cordless drill for assembly and installation. NEVER use an electric drill in or around the pool.

### ADDITIONAL ACCESSORIES MAY BE PURCHASED

# 6000 Extension Kit (Part # 6000-EXT) - Raises ladder to reach deck heights from 57" to approximately 68". Kit includes two extension boots, one additional ladder tread, hardware and instructions.

**SKIM-IT** (SKIMS OFF DEBRIS) - Cut cleaning time 75% with skimmer extension that guides debris directly into your skimmer. Fits most in-ground and above-ground pool skimmers. Corrosion-resistant plastic Skim-It installs in seconds without tools. **Order online at www.conferladders.com** 



## **CONFER PLASTICS, INC. FIVE YEAR WARRANTY**

Confer Plastics, Inc. warrants their swimming pool ladders and steps to be free from defects in workmanship for five years from date of purchase.

#### DO NOT RETURN DEFECTIVE PART TO DEALER

E-MAIL CONFER PLASTICS AT: LADDERS@CONFERPLASTICS.COM
A PICTURE [S] OF DEFECTIVE PART, A BRIEF DESCRIPTION OF PROBLEM,
PROOF OF PURCHASE AND YOUR CONTACT INFORMATION.

INFORMATION MAY ALSO BE FAXED TO CONFER PLASTICS AT: **716-694-3102** OR MAILED TO THE ADDRESS BELOW. UPON REVIEW OF THE INFORMATION YOU WILL BE NOTIFIED IF PART IS COVERED UNDER THE WARRANTY AND THE SHIPPING/HANDLING CHARGES.

This warranty gives you specific legal rights, and you may also have other rights which may vary from state to state.

Confer Plastics, Inc. 97 Witmer Road North Tonawanda, N.Y. 14120-2421

#### MADE IN THE USA



97 Witmer Road North Tonawanda, New York 14120-2421 Toll Free U.S. 800-635-3213 FAX 716-694-3102 www.conferladders.com

3-00-6000X CP-6000X 12/16

Printed in USA