

FROM CONCEPTOREALITY



12' concave circle sheeting waterfall feature with bottom inlets.



Compound radius ABS SheetFall.






Variety of flow pressure shows dramatic differences from high to low pressures (counter clockwise).

TEST, TEST AND RE~TEST!

Every one of our waterfalls, be it a standard 12 inch ABS or a 18 foot custom stainless steel rainfall, gets thoroughly tested.

Any necessary adjustments are made and the unit is tested again.

We don't ship it unless it passes our quality control inspection.





Metal Works

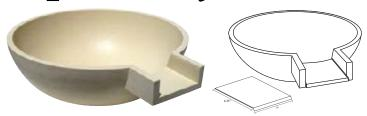
Custom Cascade builds years of waterfall experience into each and every piece. Add that to the metal work capabilities below, and you have a custom fabrication resource like no other.

- Hydraulic Press Break & Shearing
- MIG & TIF Welding
- Bead Rolling
- Radius Metal Forming
- Multiple Turret Punches
- Polishing and Finishing
- Milling and Lathe Work
- Plasma Cutting

We also offer metal finishes in brushed, polished and clear coating on our brass, copper and stainless steel. In addition, brass and copper are available in antiqued, verdigris and antiqued verdigris, giving you the option to get an immediate patina, let nature do it over time.



Specialty Features



TRAVERTINE URNS

Always a classic look, these travertine urns recall the luxurious baths of Rome to create a relaxing spa feature. Outside measures 30" wide x 10" high with a 9" wide x 6" long spout. For a clean sheeting effect, order a spill edge to get that finished look.

Material: Natural ceramic travertine & resin. Standard 2" inlet on bottom. Use of a SpillEdge is suggested.



The unique rippled edge design of our RiverFall delivers delicate channels of water at low volumn levels to a sheet at high levels. All the functions of an OpenTop waterfall with the benefits of grooves for texture. Standard depth of lip is 6" with 1/2" high channels.

Material: Stainless steel, copper, brass. 1.5" inlet on bottom or back.



High class and modern styling pour out of this new modern classic. Adaptable for both water and fire, our square pot is available in stainless, copper or brass, in brushed, polished or antique finishes. Standard square pot measurements: top 24" square, bottom 12" square, 7.25" high with a 6.25" w x 5"d spout. Available in various dimensions.

Material: Stainless steel, copper, brass. Standard 1.5" inlet on bottom. Spilledge is integrated into spout of unit.



Rustic or refined, nothing finishes off a post, pillar or column like our caps. When coordinated with other features or color schemes, metal caps add protection, beauty and that extra touch that rounds out the pool or yardscape. Shown above in a classic pyramid shape, cap styles range from simple flat tops to multi-tiered.

Material: Stainless steel, copper, brass. Available in finishes below.

Metal features are available in: Brass Copper Stainless Steel











Stainless steel available in high polish.

Antiqued



Verdigris



ABS Colors Available: White Tan Gray







Finishes shown on brass. Finishes also available on copper.




Stainless Steel Copper












ABS Colors Available: Tan











Rain Curtain 90

ARCFALLS, RAINARCS, RAINFALLS & RAINCURTAINS

Redirecting water is what these features are all about: from a gentle sheeting arc at the edge of the pool to full rainwall effects inside. Our arcs and curtains come in ABS plastics or metal, with 45 degree arc projections and 90 degree curtain angles. In addition, lip lengths, 90 degree downspouts and rain hole patterns make these features very diverse. Let your imagination take reign...we'll be sure to step up to the challenge.

Available in Metal: Copper - Brass - Stainless ABS: White - Tan - Gray

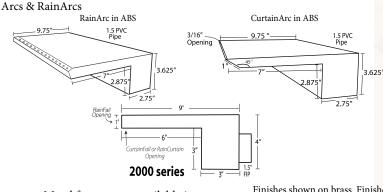
ArcFalls are available in ABS only.

Straight, concaved, convexed, compound or corner structures available. Standard measures vary widely.

AVAILABLE RAIN PATTERNS RainFalls, RainCurtain, RainCurtain 90°

1" Spacing	•	•	•	•		•		•
1/2" Spacing	•	•	•	•	•	•	•	•
1/2" Spacing Offset		•	•	•	• •	•	•	•

holes are 3/16"



Rain
Finishes shown on brass. Finishes also available on copper.
Stainless steel available in high polish.





Metal features are available in: Brass Copper Stainless Steel




























Finishing Touches Of Architectural <mark>Ornaments, Fixtures and Treatments For Every Pool, Spa, Lobby or Yard.</mark>

Our estate quality accent features are frankly the easiest way to add high end luxury to an otherwise bland pool scape. Constructed of cast bronze, pre-threaded and ground ready, Regal Accents features are simple to install. These features are available in various patina finishes shown or can be left natural to allow them to develop patina on their own. Each piece is unique due to hand casting and has its own specific measurements, so contact a Custom Cascade specialist to help find the right size and style for your application.

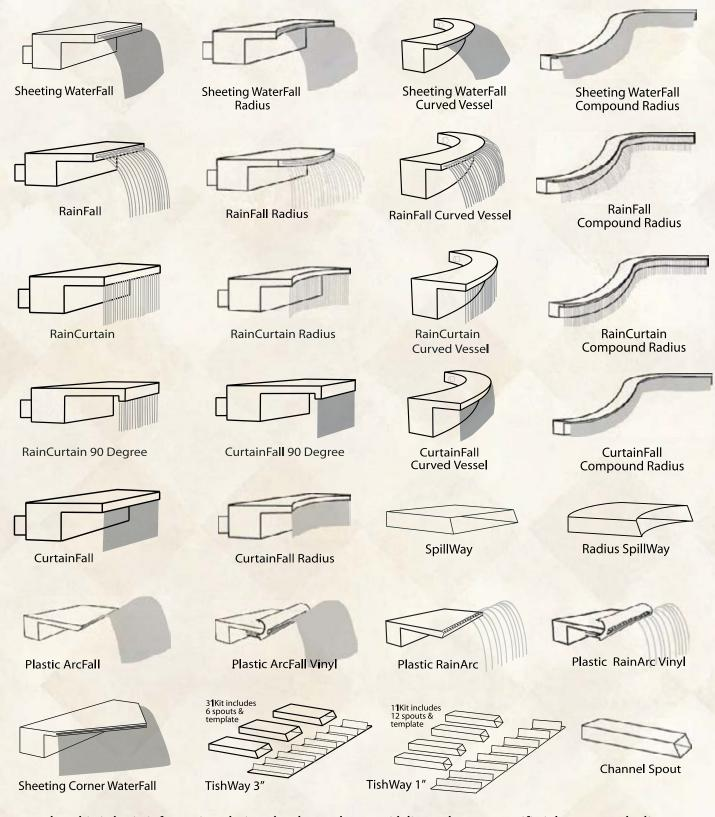


Visit Custom Cascade at www.oreqcorp.com and download everything you need to spec and order any of the various water features shown here. Call and place your Custom Cascade order at 800.420.3255 or to get answers to all your waterfall questions.



Custom Cascade Water Feature Style Chart

Products below may be available in ABS Plastic or Metal. Contact Customer Service for details.



Remember this is basic information, designed to be used as a guideline only. Your specific jobs may need adjustments.







Custom Cascade Water Feature Style Chart

Products below may be available in ABS Plastic or Metal. Contact Customer Service for details.



Remember this is basic information, designed to be used as a guideline only. Your specific jobs may need adjustments.



Finishes shown on brass. Finishes also available on copper. Stainless steel available in high polish. Clearcoat Antiqued Verdigris Antique Verdigris



42306 Remington Ave. Temecula, CA 92590 Phone 800-420-3255 • Fax 800-434-7660 www.oreqcorp.com







ABS Colors Available:





EXPERIENCE THE ELEMENTS



Custom Cascade's[™] staff of experts have been delivering innovative and quality water features for our customers for over 25 years. Now we are introducing a whole new experience with Custom Cascade[™] Fire Designs! We've integrated the element of fire with our water features; taking your waterscapes to new levels and delivering elemental experiences like never before.



EXPERIENCE THE ELEMENTS LIKE NEVER BEFORE