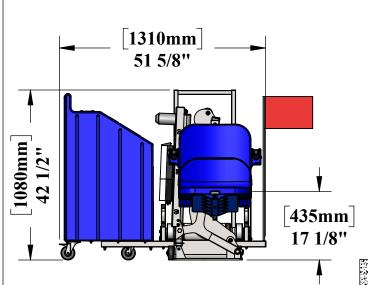
PATRIOT-AT1 LIFT U.S. PATENT NO'S: [7,249,386 B2] [D507,769 S]

MEASUREMENT TAKEN WITH THE LIFT AT FULL LOAD



2200mm 86 5/8" *12" MAX **DECK TO WATER**

PRODUCT WEIGHT: 275lbs [124kg]

MAX WEIGHT CAPACITY: 375lbs [170kg]


**MIN SETBACK: 9" **MAX SETBACK: 14"

*MAX WATER DRAFT: *12"

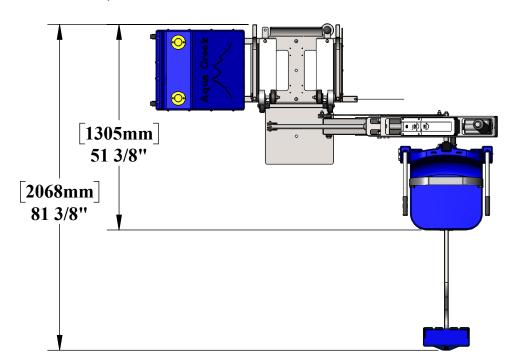
ADA COMPLIANCE: THIRD PARTY VERIFIED

BY WYLE LABS

STOWED WIDTH: 35 1/4" (W/O FOOTREST)







355mm

**14" MAX



9889 GARRYMORE LANE MISSOULA, MT 59808 (406) 549-0769 FAX (406) 549-2602

*SPECIFICATIONS ARE SUBJECT TO CHANGE WITHOUT NOTICE

PATRIOT-AT1		
PART #: F-12PPL-HD-AT1		
SCALE:	1:24	DATE: 6/14/2019
DRAWN BY:	KR	REVISION: 05