# FX | LUMINAIRE® TD-12, TD-18, TD-25





## FX LUMINAIRE®



### PERIMETER LIGHTING





### ELEGANT LINES, Solid Construction

By day or night the simple lines of the TulipanoD'oro® (golden tulip) add elegance and function to any fine residence. Precision milled from solid brass and copper to Ferrari® tolerances, with the clean classic design of a country home, this pathway light transcends momentary style trends.

The patent pending TulipanoD'oro® emits a large elliptical light pattern that projects (2') .6m behind the fixture, (16') 4.8m forward and (12') 3.6m wide, but no higher than knee level.

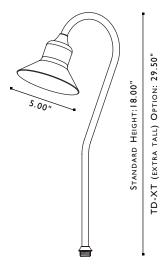
When mounted in lacy leaf plant material, the TD-12 creates a mini-moonlight effect which allows the foliage shadows to dance on the walkway with every pass of an evening breeze.

The copper will patina naturally over time and can be accelerated with solution spray. For patina formulas visit our website at: www.FXL.com/learning/patina.htm



Copper will patina in an unlimited array of natural earthtone colors. In the desert a penny brown is common, on the coast a blue or mossy green can occur. No two fixtures will patina the same which gives copper and brass its one-of-a-kind look like any plant or garden element

Compare FX copper luminaires with any other, and you will find a dramatic difference. We use the heaviest gauge materials in the industry for long-lasting performance.



### TULIPANOD'ORO<sup>®</sup> – ORDERING INFORMATION

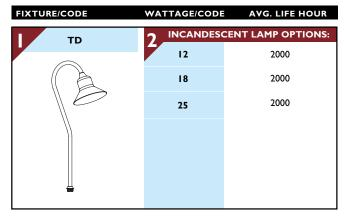
The TD comes standard with a Frosted 12 watt Incandescent lamp, CapannaDiNoce® (CDS), and in Copper (CU).

### **STANDARD OPTIONS:**

I + 2 + 3 + 4 ORDERED TOGETHER ON SAME LINE

### AVAILABLE LAMP CONFIGURATIONS:

Your choice of one lamp will come pre-installed.



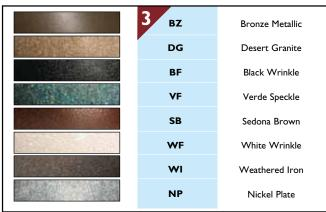
### STANDARD FINISH OPTIONS:

Copper is standard. All other choices must be specified.

CODE	DESCRIPTION
CU	Copper (will naturally patina)

### NON-STOCKING FINISH OPTIONS:

Allow extra time for the following finish options:



#### **OTHER HEIGHT OPTIONS:**

Must be specified if you need the following riser option:



#### STANDARD PARTS:



### ORDERING SAMPLE:

SECTIONS:	DESCRIPTION:	TION: WHAT TO ORDER:		
I + 2 + 3 + 4 optional + optional	🎘 + 🎻 + 🔳	= TD-12		
Α	PostMount®	= PM		

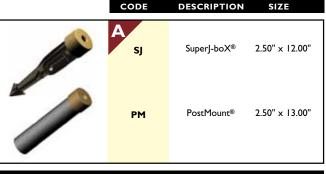
### **NON-STANDARD OPTIONS:**

MUST BE ORDERED ON SEPARATE LINE!


### ADDITIONAL MOUNTING OPTIONS:

Comes pre-assembled with CapannaDiNoce<sup>®</sup>.

All other mounting options will arrive in separate box.



### PHOTOMETRICS:



light pattern	Distance	TD-12	TD-18		
24' "igne paceern	4'	1.2	1.7		
20'	6'	.51	.98		
	8'	.27	.53		
16'	10'	.15	.27		
12'	12'	.08	.18		
12	14'	.03	.09		
8'	16'	.01	.03		
4'	18'		.01		
<b></b>	For conversion to lumens: Multiply footcandles x 10. See FX glossary for a full description of fc and lumens.				