# FX | LUMINAIRE®

# **CG-20**





### ORGANIC SHAPE, ENGINEERED QUALITY

The FX Luminaire® halogen lamp CustodeGradino® was developed to fill the need for an unobtrusive specification grade wall light that would introduce glare-free illumination onto safety and circulation areas.

This patent pending 12v unit is a perfect choice for high traffic public areas or walls near people-water such as resort applications. An innovative adjustable lamp mount allows the installer to fine tune beam projection to suit any need.

Solid brass and composite construction make this model a lasting value. Its deep cowling and recessed lamp position allows pedestrians to view uphill without dangerous glare. Obviously, glare-free illumination should be the primary function of any fixture that is designed to provide safe passage through foot traffic hazards.



CUSTODE GRADINO®

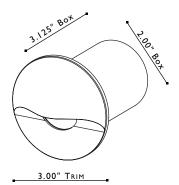
### TIMELESS BEAUTY

FX LUMINAIRE®

Brass and copper have been used for a thousand years in nautical applications. Naval architects understood and explained the high strength and natural corrosion resistance of these semi-precious metals. The garden environment is as tough and caustic as any found in the high seas.

The copper will patina naturally over time and can be accelerated with solution spray. For patina formulas visit our website at www.FXL. com/patina





## CustodeGradino® - ORDERING INFORMATION

The CG comes standard with a 20 watt Halogen MR-8 lamp, Clear Lens, and the faceplate in Brass (BS).

#### **STANDARD PARTS:**



# ORDERING SAMPLE:

SECTIONS:		DESCRIPTION:	WHAT TO ORDER:		
I + 2	+ 3 optional	<b>(</b> + <b>(</b>	+	= CG-20	

#### STANDARD OPTIONS:

I + 2 + 3 ORDERED TOGETHER ON SAME LINE

#### **AVAILABLE LAMP CONFIGURATIONS:**

Choose from any watt Halogen (H).

# FIXTURE/CODE WATTAGE/CODE **AVG. LIFE HOUR HALOGEN (H) LAMP OPTIONS:** 20H 20 watt Halogen, wide 42° beam Avg. life 2000 hours 20 watt Halogen, narrow 20H-N 10° beam Avg. life 2000 hours

#### STANDARD FINISH OPTIONS:

Brass is standard. All other choices must be specified.

CODE	DESCRIPTION
BS	Brass (will naturally patina)

## NON-STOCKING FINISH OPTIONS:

Allow extra time for the following finish options:



#### ADDITIONAL LENS OPTIONS:


Comes pre-assembled with a clear lens.

All other lens options will arrive in separate box.

CODE D	ESCRIPTION
B	Spread Lens

### PHOTOMETRICS:

.....



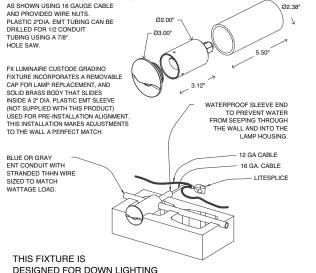
wa	II	¢	
2'			
4'			
6'			
8'			
10'			
12'			

Distance from Cen	ter CG-20
2'	14
4'	2.5
6'	.93
8'	.53
10'	.38
12'	.10
For conversion to I footcandles x 10. S	ee FX glossary for

a full description of fc and lumens.

### WALL MOUNT INSTALL DETAIL:

INSTALL FX LUMINAIRE CUSTODE GRADINO



DESIGNED FOR DOWN LIGHTING ONLY. DO NOT USE IN UP LIGHT POSITION