Downlighting

FX | LUMINAIRE®

LS-12



FOR VERY SMALL SCALE DOWNLIGHTING

When a moonlighting effect is desired, but the caliper of a tree is too small, specify the FX Luminaire® LunaSonora®. This micro downlight actually hangs from the host tree by a cinch tie requiring no screws or permanent hardware. Use two or more fixtures for an even illumination.

A small brass hook is included for beam mounted applications. Milled from heavy copper and solid brass hardware, this luminaire incorporates a frosted glass lamp to soften beam spread edge. The LS can be hung 24" off ground level without overpowering the garden space below.

For larger scale plant material that requires a higher mounting height, specify the halogen ViteLume[®].



Downlighting Trees & Eaves



Multiple Effects

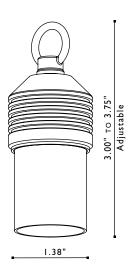
Small scale plant material that is in focal planter areas can become the host for a micro-moon lighting effect. When combined with SpuntareIntimo uplites the LS creates a "reflected light" effect.

Compare FX copper luminaires with any other, and you will find a dramatic difference. We use the heaviest gauge materials in the industry for long-lasting performance.

The copper will patina naturally over time and can be accelerated with solution spray. For patina formulas visit our website at:

Ohwww.FXL.com/patina.

Note: This fixture is designed for downlighting only.



LUNASONORA® - ORDERING INFORMATION

The LS comes standard with 12 watt Frosted Incandescent lamp and in Copper (CU).

Copper

STANDARD PARTS:



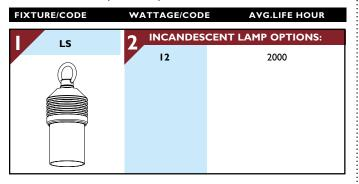
STANDARD OPTIONS:

I + 2 + 3 ORDERED TOGETHER ON SAME LINE

AVAILABLE LAMP CONFIGURATIONS:

Incandescent (Frosted)

Your choice of one lamp will come pre-installed.



STANDARD FINISH OPTIONS:

Copper is standard. All other choices must be specified.

CODE	DESCRIPTION
cu	Copper (will naturally patina)

NON-STOCKING FINISH OPTIONS:

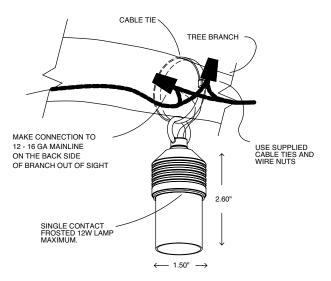
Allow extra time for the following finish options:



TREE BRANCH INSTALL DETAIL:

.....

FX LUMINAIRE LUNA SONORA. HANG WITH PROVIDED CABLE TIE. CINCH CABLE TIE SO IT IS LOOSE TO ALLOW TREE GROWTH. REPLACE CABLE TIE EACH TIME LAMP IS REPLACED.



THIS FIXTURE IS DESIGNED FOR DOWN LIGHTING ONLY.
DO NOT USE IN AN UP LIGHT POSITION.