FX | LUMINAIRE®

FG-12, FG-18, FG-25





A BEAUTIFUL HARMONY OF BRASS AND COPPER

By day or night the simple lines of the patent pending FaroGiardino® adds elegance and function to any fine residence. Precision milled from solid brass and copper to Ferrari® tolerances, with the clean classic design of a country home, this pathway light transcends momentary style trends.

The design lines of the FG-12 are at home in a wide range of surroundings from craftsman style architectures to tuscan gardens.

This geometrically perfect design is best used in focal color planter beds to bring the nighttime garden to life with its warm symmetrical circular pool of light. Use along pool patio edges, walkways and motor courts.

The copper will patina naturally over time and can be accelerated with solution spray. For patina formulas visit our website at: www.FXL.com/learning/patina.htm



SIMPLE ELEGANCE

Lighting should be used to highlight, not overpower. Use it to create boundaries and mystery. Lighting your landscape can be compared to the art of stage lighting. You must know where to strategically place your lighting to create emotion.

You can illuminate paths, focus attention on fountains and enhance a gorgeous area of fauna. Different types of lighting can combine to create an intimate scene.



PERIMETER LIGHTING



FAROGIARDINO® - ORDERING INFORMATION

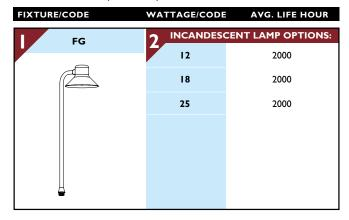
The FG comes standard with a Frosted 12 watt Incandescent lamp, CapannaDiNoce® (CDS), and in Copper (CU).

STANDARD OPTIONS:

I + 2 + 3 ORDERED TOGETHER ON SAME LINE

AVAILABLE LAMP CONFIGURATIONS:

Your choice of one lamp will come pre-installed.



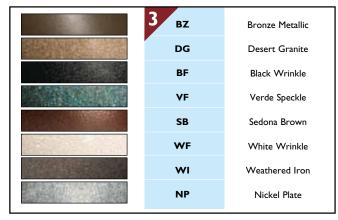
STANDARD FINISH OPTIONS:

Copper is standard. All other choices must be specified.

CODE	DESCRIPTION
CU	Copper (will naturally patina)

NON-STOCKING FINISH OPTIONS:

Allow extra time for the following finish options:



STANDARD PARTS:



ORDERING SAMPLE:		
SECTIONS:	DESCRIPTION:	WHAT TO ORDER:
1 + 2 + 3 optional	A + 🔷 + 🔳	= FG-12
A	PostMount [®]	= PM


NON-STANDARD OPTIONS:

MUST BE ORDERED ON SEPARATE LINE!

ADDITIONAL MOUNTING OPTIONS:

Comes pre-assembled with CapannaDiNoce[®].

All other mounting options will arrive in separate box.



PHOTOMETRICS:



	rootcandle rower			
Distance	FG-12	FG-18		
4'	1.2	1.7		
6'	.51	.94		
8'	.10	.19		
10'		.05		
For conversion to lumens: Multiply footcandles x 10. See FX glossary for a full description of fc and lumens.				
	4' 6' 8' 10' or conver	4' 1.2 6' .51 8' .10 10' or conversion to lun potcandles x 10. See		