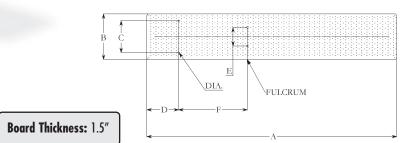
BAJA JUMP BOARD:



Baja Jump Board Features:

- 14" Wide Laminated Core
- Durable Non-Fading, Skid Resistant Acrylic Surface
- Fiberglass Reinforced for Superior Strength
- Weight Limit = 250 lbs.
- See Available Board Colors on Pg. 2




Model #	Nominal Length	Pool Type	Use with Base Type	Colors		
BA6	6′	I-V	Baja Jump Stand	White, Blue, Black, Tan, Gray		
BA8	8′	III-V	Baja Jump Stand	White, Blue, Black, Tan, Gray		

Model #	Nominal Length	Α	В	С	D	E	F	DIA.
BA6	6′	70.25"	17.25"	12.00"	12.00"	6.625"	15.00"	19/32"
BA8	8′	94.00"	17.25"	12.00"	12.00"	6.625"	26.00"	19/32"

EDGE DIVING BOARD:



Part # EDGE6 Part # EDGE8

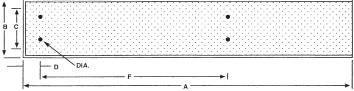




Edge Jump Board Features:

- Dual Beam Laminated Core
- Durable Non-Fading, Skid Resistant Acrylic Surface
- Fiberglass Reinforced for Superior Strength
- Ready for Use with Tip End Board Fall Waterfalls
 - 7.5—15 GPM (Actual GPM rating will vary depending on specific pool size and pool equipment used.)
- Weight Limit = 300 lbs.
- See Available Board Colors on Pg. 2





Board Thickness: 1.5"

Model #	Nominal Length	Pool Type	Use with Base Type	Colors		
EDGE 6	6′	I-V	Edge Base Only	White, Blue, Black, Tan, Gray		
EDGE 8	8′	III-V	Edge Base Only	White, Blue, Black, Tan, Gray		

Model #	Nominal Length	A	В	С	D	F	DIA.
EDGE 6	6′	70.25"	17.25"	6.31"	4.00"	42.50"	.625"
EDGE 8	8′	94.00"	17.25"	6.31"	9.00"	42.50"	.625"