

THREE-PIECE DIRECTIONAL EYEBALL FITTING 1½" KNOCK-IN

FEATURES

Knocks into standard 11/2" pipe

Self-leveling for pipe and surface construction variations

Adjustable eyeball available in four orifice sizes $(1", \frac{3}{4}", \frac{1}{2}", \text{ slotted})$

Manufactured from engineered polymer UV-resistant ABS material

250 per case

Orifice size part #s: 1"-41xx, $\frac{3}{4}$ "-42xx, $\frac{1}{2}$ "-43xx, slotted-44xx (i.e. 4201 = white $\frac{3}{4}$ " orifice)

Also available in Clear (p/n 4100, 4200, 4300, 4400)

100



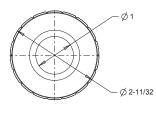
Part # 4xxx

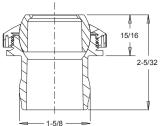
STANDARD COLORS

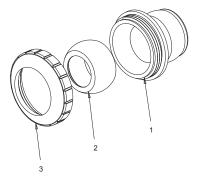
101 104

102 105

103 108







- 1. 1.5" directional knock-in fitting, body
- 2. 100 series eyeball, 1" orifice
- 3. Standard eyeball locking ring