# 6" ROUND HOCKEY PUCK SUMPLESS SUCTION OUTLET COVER, HYDROAIR/ITT REPLACEMENT



Certified to NSF/ANSI/CAN 50 ANSI/APSP/ICC-16 2017 Open Area 10.4 in<sup>2</sup>

For SOFA Specific Flow Ratings and specifications please scan QR code or visit www.aquastarpoolproducts.com/flowcode



# **FEATURES**

Certified, Listed, and Labeled in conformance with APSP/ANSI/ICC-16 2017 and NSF/ANSI/CAN 50 standards

See next page for seven adapter plates sold separately, available for sumpless connections to 1022s, 1½" female adapters, 1½" and 2" inside and outside slip and threads

Easily and safely retrofits many HydroAir/ITT parts

Manufactured from superior UV-resistant engineered polymers

#316 stainless steel screws

Trademarked VGBA compliance button easily identifies VGBA 2017 compliant cover from on deck and underwater

Online product support including downloadable CAD files, General Certificate of Conformity, third-party certificate, installation instructions and more

Replace drain cover every five years from the date of installation

25 per case

# No sump required!



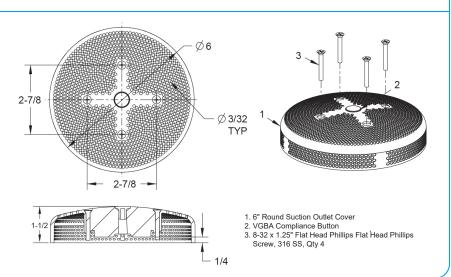


## Part # 6HPHAxxx

#### STANDARD COLORS

- 6HPHA101 White
- 6HPHA102 Black
  - 6HPHA103 Light Gray
  - 6HPHA105 Dark Gray
  - 6HPHA108 Tan

Replaces p/n 6HPxxx and 4HPxxx\*
\*Replace the existing 4" bulkhead with a
6" bulkhead



# ADDITIONAL PRODUCT CONFIGURATIONS FOR 6HPHAxxx (sold separately) 25/case

STANDARD COLORS

101









108

Code Key:

xxx = Color(i.e. 101 = White)

15 = 1½", 20 = 2" 25 = 21/2"

SI = Slip Insider T = Thread

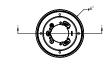
# 6" Bulkhead Adapter for 4HPxxx Replacement

For 4HPxxx replacements





Part # 4HPAPxxx



1. 4" Round Hockey Puck Adapter Plate 2. 8-32 x 3/8" LG. Pan Head Phillips, Qty 3

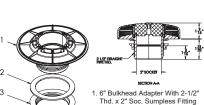


Optional - extra screw holes for anchoring directly into pool finish using four brass anchor kit part # BIK4

# 6" Bulkhead Adapter with 2½" Thread and 2" Socket for Fiberglass/ Steel, with Gasket and 2½" Locking Nut







Thd. x 2" Soc. Sumpless Fitting Gasket, 2-1/2" Thd. 3. Nut, 2-1/2" Straight Pipe Thd.

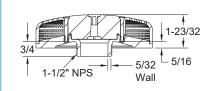
# 6HA25T20Sxxx

# 6" Bulkhead Adapter with 1½" Threaded Sumpless Fitting

Fits 1022 female adapters



Part # 615Txxx





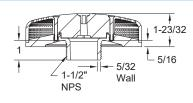
1. 6" Sumpless Bulkhead With 1-1/2" NPS

## 6" Bulkhead Adapter with Extended 11/2" Threaded **Sumpless Fitting**

Use with flush mount 11/2" FPT, does not fit 1022 female adapters



Part # 6E15Txxx



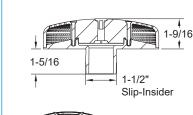


1. 6" Sumpless Bulkhead With Extended 1-1/2" NPS

# 6" Bulkhead Adapter with 1½" Slip-Insider Sumpless Fitting



Part # 615Slxxx



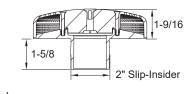
. 6" Sumpless Bulkhead With 1-1/2" Slip-Insider

# 6" Bulkhead Adapter with 2" Slip-Insider Sumpless Fitting

Also available as 11/2" slip-insider p/n 615Slxxx



Part # 620Slxxx



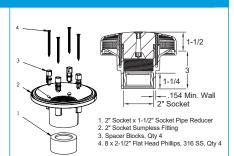


1, 6" Sumpless Bulkhead With 2" Slip-Insider

#### 6" Bulkhead Adapter with 2" Socket Sumpless Fitting



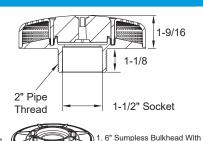
Part # **RNDxxx** 



#### 6" Bulkhead Adapter with 2" Threaded x 11/2" Socket **Sumpless Fitting**



Part # 620T15Sxxx





2" Thread And 1-1/2" Socket