Identifying Questions That Help

- Does your control box have a RED BUTTON?
 - 1. If <u>YES</u> they have a LiftOperator System (See LiftOperator Page)
 - 2. If NO they have the LINAK System (See LINAK Page)
- Does your hand controller have <u>2 buttons</u> or <u>4 buttons</u>?
 - 1. If <u>2 buttons</u> they have a MultiLift (LiftOperator system ONLY)
 - 2. If <u>4 buttons</u> they have one of the following: PAL, SPLASH! or aXs lift
- 3. Does the control box require an activation key to operate?
 - 1. If <u>YES</u> then they have a keyed control box
 - 2. In <u>NO</u> then they have a standard control box

By discovering the answers to the above questions you can pinpoint the lift, control box, battery and hand controller types.




LiftOperatormathread to a second to the second to the

4 Button LiftOperator Not Keyed = 1001499 Keyed = 1001499K



4 Button Hand Controller Part# 100-4000A




2 Button Hand

Controller Part# 100-4200A

Battery-LiftOperator
Part# 1001495

Charger-LiftOperator Part# 1001530



LiftOperator Upgrade Kits

Kit comes with Mounting plate, lock, battery, charger and LiftOperator Control Unit.


- 1001550 4 button kit
- 1001555 4 button kit keyed Upgrades any older model PAL, Splash! or aXs Lifts

LiftOperator – Activation Keys

• 1001515 – Set of 4 keys



2 Button LiftOperator Not Keyed = 1001518 Keyed = 1001518K



LINAK – Lift Parts

Control Unit – LINAK 4 Button Hand Controller Part# 100-1000A Part# 100-4000A SR Smith. Battery-LINAK Part# 100-2000 Charger-LINAK Part# 100-3500 SR Smith...